# Tetraploidy/Near-Tetraploidy in AML

Adeem Nachabe MS<sup>1</sup>, John Xie MD<sup>2</sup>, Lindsey J. Hathaway MD<sup>2</sup>, Bachir Farah MD<sup>2</sup>, Julie M. Collins MD<sup>2</sup>, Nakhle Saba MD<sup>2</sup>, Hana Safah MD<sup>2</sup>



LSU School of Medicine-New Orleans<sup>1</sup>, Tulane University School of Medicine<sup>2</sup>

## Introduction

- 1% of AML cases are believed to be tetraploidy or near-tetraploidy.
- Few studies have analyzed the association between T/NT AML and other chromosomal aberrations that are associated with favorable and unfavorable prognoses.
- The objective of this study is to provide data on treatment outcomes and the impact of certain prognostic markers on survival in cases of tetraploidy/neartetraploidy AML.

#### Methods

- A systematic literature search was performed and included studies published from January 1<sup>st</sup>, 1980 to August 1st, 2019.
- 128 cases of tetraploid and near-tetraploid AML were included from the literature in addition to 2 cases from Tulane Medical Center.
- For this study, tetraploidy is defined as the presence of >10 of 20 G-banded metaphase chromosomes studied during karyotype analysis containing 92n.
- Near-tetraploidy defined with same parameters above except with cells containing 81-103n.
- Complex karyotype: 3 or more additional structural or numerical abnormalities

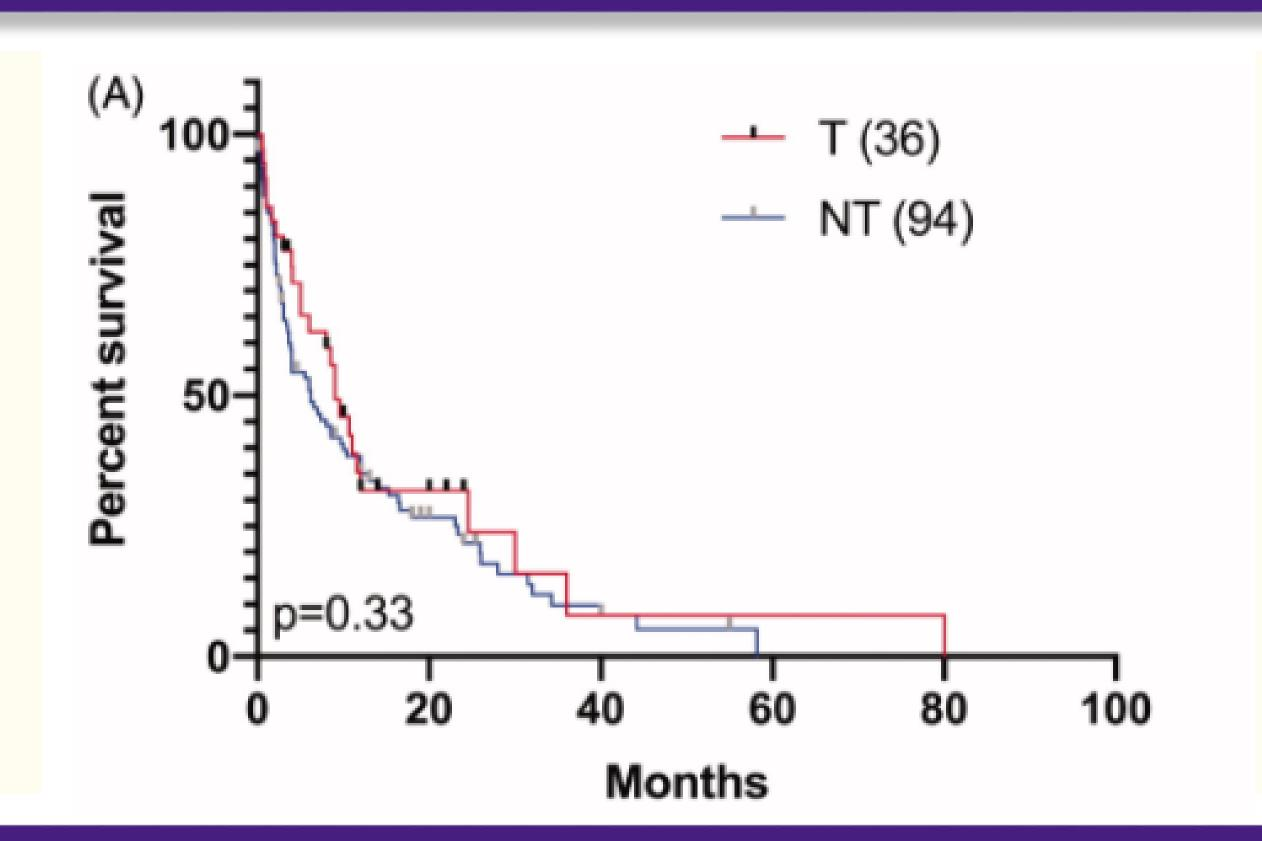
## Results

• N = 130

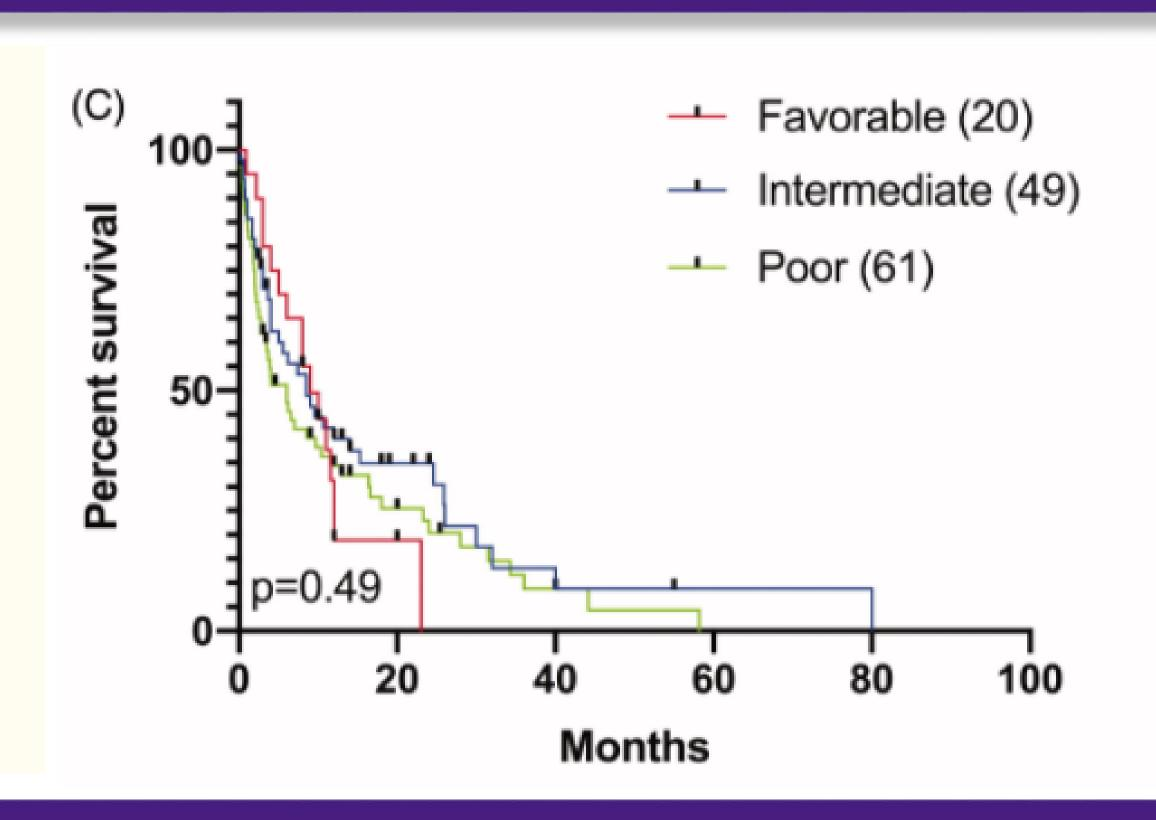
Tetraploidy	Near-tetraploidy	Complex Karyotype
27.7%	72.3%	53.1%

Favorable Risk	Intermediate Risk	Poor Risk	HSCT
15.4%	37.7%	46.9%	17.7%

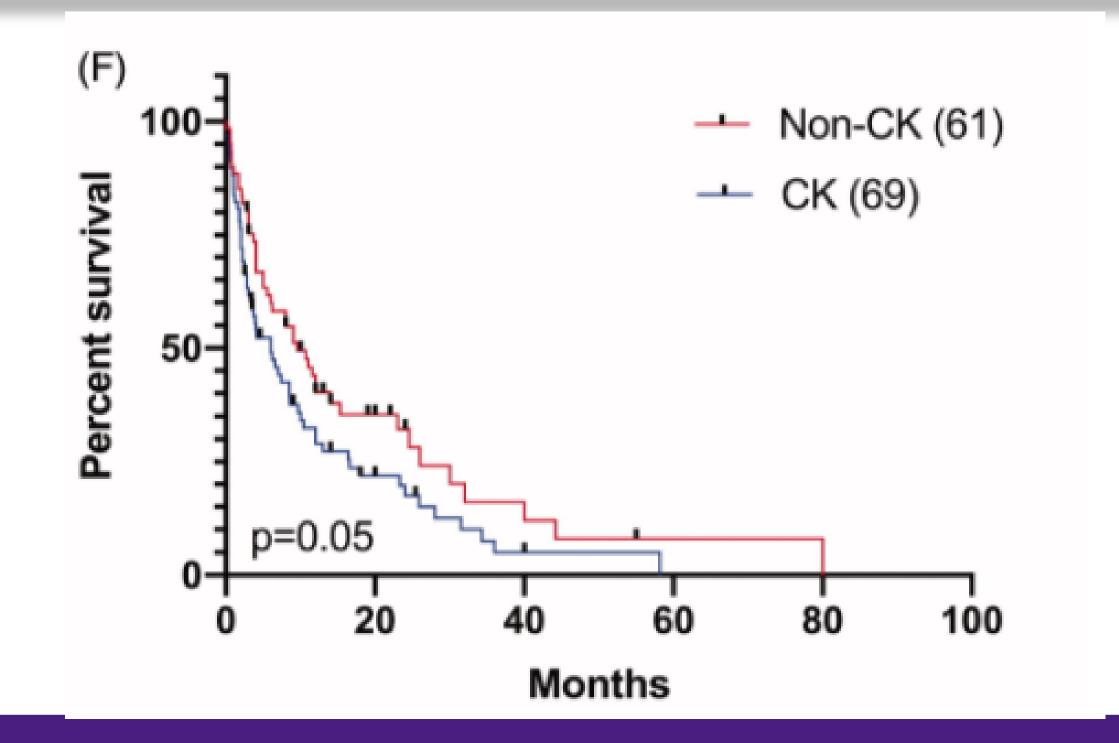
# OS by AML Type



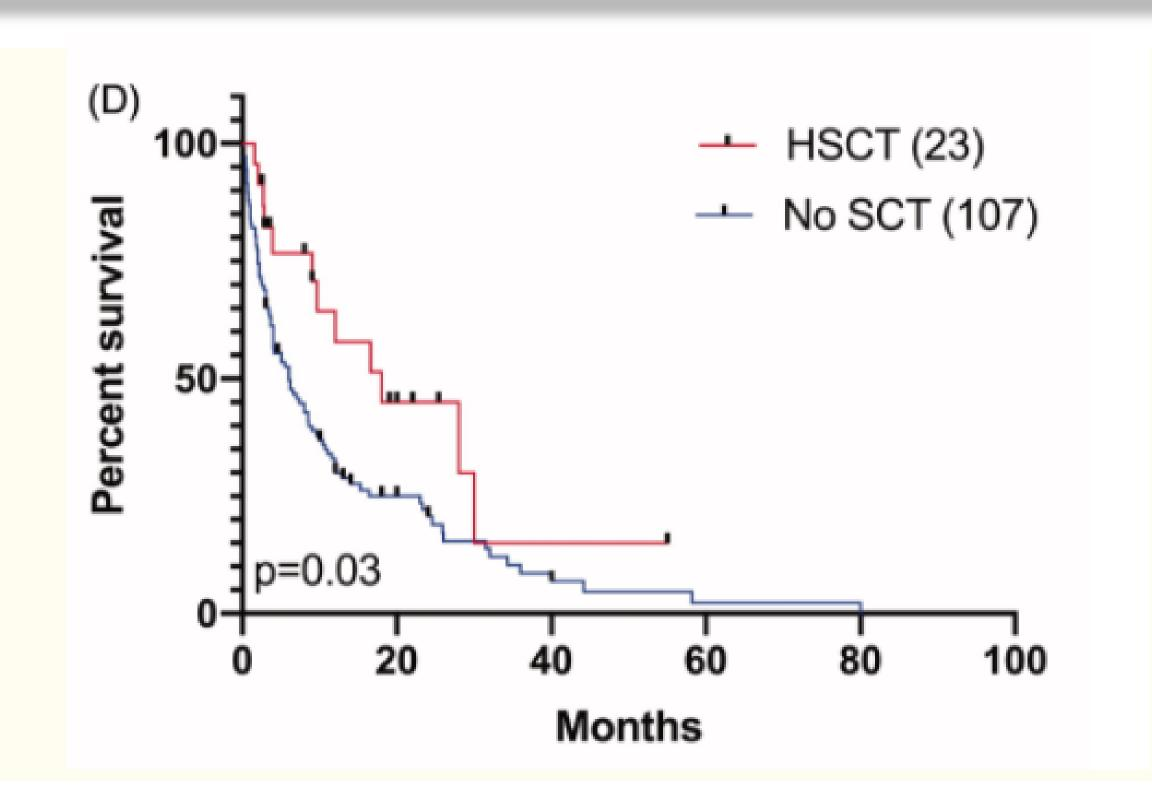
# **OS by Risk Category**



## **OS by Complex Karyotype**



## **OS by Stem Cell Transplant**



#### Conclusion

- Stratification according to risk factors based on chromosomal abnormalities showed no impact on overall survival in the population of T/NT AML. This suggests that the unfavorable risk imposed by tetraploidy/near-tetraploidy may overcome favorable-risk features, challenging current methods of AML risk stratification.
- •Allogenic stem cell transplant is required in all cases to improve survival.

### **Future Direction**

 A review of the literature to identify treatment regimens administered prior to HSCT including methods of induction and maintenance chemotherapy to further understand the role of HSCT + chemotherapy in T/NT AML.

#### Refrences

- McGowan-Jordan, J., A. Simons, and M. Schmid, ISCN: an international system for human cytogenomic nomenclature (2016). 2016,
   Switzerland: Basel: New York: Karger [2016]
- Switzerland: Basel; New York: Karger, [2016].

   Pui, C.H., et al., Near-triploid and near-tetraploid acute lymphoblastic leukemia of childhood. Blood, 1990. 76(3): p. 590-6.
- Pui, C.H., et al., Near-triploid and near-tetraploid acute lymphoblastic leukemia of childhood. Blood, 1990. 76(3): p. 590-6.
  Khan, A.M., et al., Acute Myeloid Leukemia with Philadelphia Chromosome, Near-tetraploidy, and 5q Deletion. Cureus, 2019. 11(9): p. e5606.
  Dohner, H., et al., Diagnosis and management of AML in adults: 2017 ELN recommendations from an international expert panel. Blood, 2017.
- Pang, C.S., M.J. Pettenati, and T.S. Pardee, Clinicopathological analysis of near-tetraploidy/tetraploidy acute myeloid leukaemia. J Clin Pathol, 2015. 68(3): p. 236-40.
- Yang, R., et al., Identification of chromosomal abnormalities and genomic features in near-triploidy/tetraploidy-acute leukemia by fluorescence in
- situ hybridization. Cancer Manag Res, 2019. 11: p. 1559-1567.

   Lazarevic, V., et al., Prognostic significance of high hyperdiploid and triploid/tetraploid adult acute myeloid leukemia. Am J Hematol, 2015. 90(9):
- Huang, L., et al., Tetraploidy/near-tetraploidy acute myeloid leukemia. Leuk Res, 2017. 53: p. 20-27.