

Neurologic Outcomes of Vasopressor Use in Patients with Traumatic Spinal Cord Injury

Zohaib Lakhani¹; Brock Lingle¹; Ina Du, MD²; Emily Noel¹; Alison Smith, MD, PhD³ ¹LSUHSC-New Orleans, School of Medicine ²LSUHSC-New Orleans, School of Medicine, Department of Anesthesia ³LSUHSC-New Orleans, School of Medicine, Department of Surgery



Introduction

- The incidence of spinal cord injury is approximately 54 cases per million persons in the United States.
- The National Spinal Cord Injury Statistical Center (NSCISC) defines traumatic spinal cord injury (TSCI) as a lesion within the spinal cord and cauda equina with any sensory or motor deficit following traumatic injury.
- Adequate spinal cord perfusion is necessary for appropriate healing and repair of injury, as well as to prevent further ischemia.
- The current practice is to initially correct hypotension to a mean arterial pressure (MAP) greater than 90 mmHg following acute injury and to maintain MAPs greater than 85 mmHg for at least one week following acute injury, with or without the vasopressor support.
- Vasopressor use is not without associated risk factors, such as cardiac arrhythmias and ischemia.
- > The primary objectives of this study were:
 - 1. Observe neurological outcomes (ASIA score) in TSCI patients with vasopressor use and compare these findings with patients managed without vasopressors.
 - 2. Highlight demographic and clinical outcomes differences between the primary groups (vasopressor use vs no vasopressor use).

Results

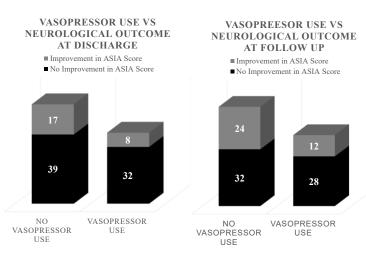
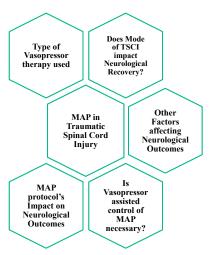


Figure 1: ASIA score did not significantly improve in vasopressor group when compared to patient without vasopressor use at discharge (p=0.3) and initial follow-up encounter after discharge (p=0.2).

Methods VENTILATION IN PATIENTS ICU LENGTH OF STAY VS WITH VASOPRESSOR USE VASOPRESSOR USE Retrospective review of adult TCSI ■ Ventilation ■ No Ventilation patients Urban Level 1 Trauma Center July 2012-August 2021 Vasopressor NO VASOPRESSOR Patients' demographics, hospital by the American Spinal Injury management, and type of Vasopressor (discharge and follow-up) No Vasopressor Use VASOPRESSOR USE Data analyzed comparing stratified 1.5 AVERAGE ICU LOS (DAYS)

Figure 2: When stratified by vasopressor use, there were no significant differences in age (p=0.05), BMI (p=0.5), gender (p=0.2) or comorbidities (p>0.05) between the two groups. Patients in the vasopressor group had significantly higher ventilator use (p=0.01) and ICU length of stay (p=0.005).

Conclusions & Future Directions

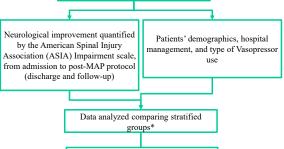


- This study showed that TSCI patients managed with vasopressors had a longer ICU length of stay and a higher incidence of ventilator use. This study failed to recognize vasopressor use association with greater neurological improvement at the discharge or the follow-up when controlling for certain risk factors.
- In future we will investigate other factors, such as mode of spinal cord injury, that may play a role in post-MAP protocol neurological improvement in association with vasopressor use.
- A multicenter prospective arm of the study is under progress. This will enable analysis over a larger diverse population.

Future directions for this research include the development of standardized treatment guidelines to help physicians determine the most appropriate utilization of vasopressor therapy for patients with TSCIs.

References

- 1. National Spinal Cord Injury Statistical Center, Facts and Figures at a Glance. Birmingham, AL: University of Alabama at Birmingham, 2021.
- 2. National Spinal Cord Injury Statistical Center, Definition and Eligibility. Birmingham, AL: University of Alabama at Birmingham, 2021.
- 3.Jia, X., Kowalski, R. G., Sciubba, D. M., & Geocadin, R. G. (2011). Critical Care of Traumatic Spinal Cord Injury. Journal of Intensive Care Medicine, 28(1), 12–23.
- 4. Blood Pressure Management after Acute Spinal Cord Injury. (2002). Neurosurgery,
- 5. Vale, F. L., Burns, J., Jackson, A. B., & Hadley, M. N. (1997). Combined medical and surgical treatment after acute spinal cord injury: results of a prospective pilot study to assess the merits of aggressive medical resuscitation and blood pressure management. Journal of Neurosurgery, 87(2), 239-246.



*Chi-Squared and Student's T-test were performed. A p value <0.05 was significant.

Vasopressor Use

No Vasopressor